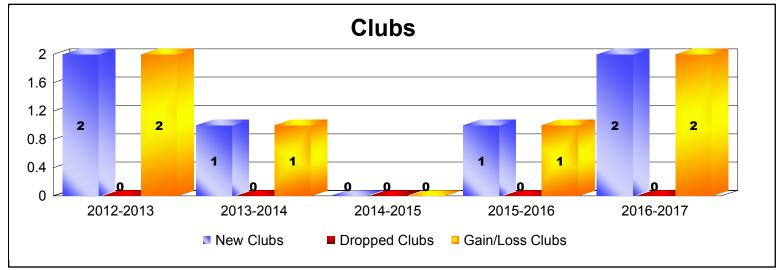
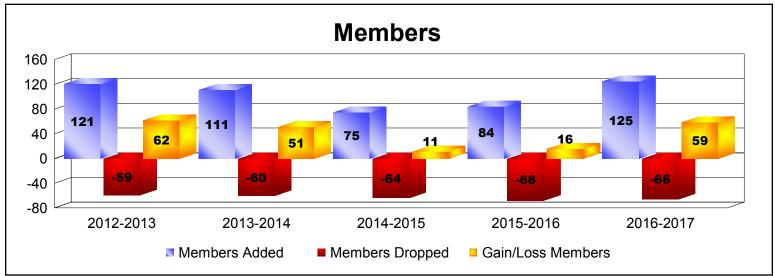
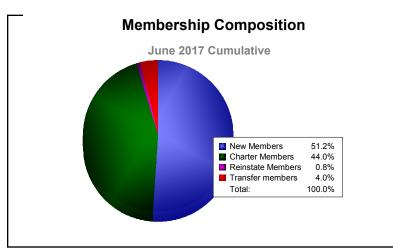
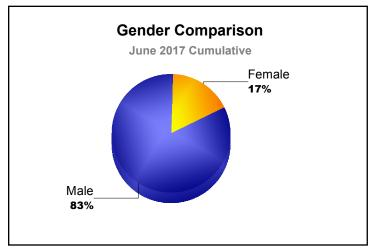
District 111SN As of June 2017 Cumulative

Year	New Clubs	Dropped Clubs	Gain/ Loss Clubs	New Members	Charter Members	Reinstate Members	Transfer Members	Total Member Added	Total Members Dropped	Gain/ Loss Members
2012-2013	2	0	2	59	53	1	8	121	-59	62
2013-2014	1	0	1	72	31	0	8	111	-60	51
2014-2015	0	0	0	69	0	0	6	75	-64	11
2015-2016	1	0	1	54	24	0	6	84	-68	16
2016-2017	2	0	2	64	55	1	5	125	-66	59
Average	1	0	1	64	33	0	7	103	-63	40









MBR0065 Page 1 of 1 7/21/2017 12:51:21PM